## Research Article

# Zooplankton abundance and diversity in the ballast water of ships, Shahid Rajaee Port, Persian Gulf, Hormozgan, Iran

Amidi R.1; Fatemi S.M.R.2\*; Ghodousi J.3; Javid A.H.4

Received: October 2021 Accepted: December 2021

#### **Abstract**

In the present study, the ballast waters from 24 ships arriving at Shahid Rajaee Port in Bandar Abbas, Hormozgan Province, Iran, were studied in two warm and cold seasons (summer 2017 and winter 2018). The zooplankton sampling was conducted under the MEPC 173(58) method, by bucket and using a 50-micron mesh to filter 300 liters of ballast water. In total, 57 zooplankton species, belonging to 8 phyla, 11 classes, 15 orders, and 35 families were identified in the sampled ballast water, among which the Arthropoda phylum with 16 families and 23 species recorded the highest number of species. The highest and lowest density among the studied samples belonged to the Tintinnopsis gracilis species from the Codonellidae family (11.4%) and Calanopia elliptic species from the Pontellida family (0.04%), respectively. The results of the Pearson correlation test showed that there was a negative correlation between the measured pH parameter and the frequency of zooplankton (p<0.01). There was also a positive correlation between EC and Shannon diversity index (p<0.05). PCA test results showed that EC, temperature, salinity, and TDS factors had the most impact in stations with the highest number of species and abundance of zooplankton. The results of the cluster diagram showed the highest similarity between winter at the Western Indian Ocean (WW) and summer at the Western Indian Ocean (WS) at the level of 54%, and the lowest similarity between the winters at the Northwestern Indian Ocean (NW) at the level of 24% with other regions. All the studies species in the ballast waters of the Persian Gulf had been identified and reported by previous studies but certainly requires continuous monitoring management of the ballast water, and supervising their discharge into the marine environment.

**Keywords:** Zooplankton, Ballast water, Western Indian Ocean, Shahid Rajaee Port, Persian Gulf

<sup>1-</sup>Department of Environmental Science, Faculty of Natural Resources and Environment, Science and Research Branch, Islamic Azad University, Tehran, Iran

<sup>2-</sup>Department of Marine Science, Faculty of Natural Resources and Environment, Science and Research Branch, Islamic Azad University, Tehran, Iran

<sup>3-</sup>Department of Environmental Management, Faculty of Natural Resources and Environment, Science and Research Branch, Islamic Azad University, Tehran, Iran

<sup>4-</sup>Department of Environmental Engineering, Faculty of Natural Resources and Environment, Science and Research Branch, Islamic Azad University, Tehran, Iran

<sup>\*</sup>Corresponding author's Email: fatemi\_re@srbiau.ac.ir

## Introduction

The transportation of more than 90% of the world's goods in terms of volume and about 70% in terms of value is done by ships at sea with the increase of trade and the expansion of shipping routes (Raaymakers, 2002; David and Gollasch, 2015; Hess-Erga et al., 2019). Ships need to carry ballast water to navigate safely, maintain stability during loading and balance their weight during the discharge of cargos (Grob and Pollet, 2016; Demirel et al., 2019). The diversity in ship types, increase in the volume of ship tanks, variety of ballast water uptake points, route, and remaining time of water in tanks leave a significant impact on the survival probability of aquatic species in the ballast tanks when transferred from one point to another (David and Gollasch, 2015; Desai et al., 2018; Lakshmi et al., 2021). Ships transfer 10 billion tons of ballast water around the world every year (Gollasch, 1997; Wang et al., 2020), a cubic meter of which can contain up to 50 thousand zooplanktons and 10 million phytoplanktons (Mohammadkhanloo and Ghassem, 2017; Desai et al., 2018). This means that if an aquatic species can survive the adverse conditions inside a ballast tank, survive, settle and reproduce in the new ecosystem, and succeed in replacing the indigenous species, it will be identified as an invasive species (Steichen and Quigg, 2015; Grob and Pollet, 2016), and a threat to ecological, natural environments,

human health and hygiene, and economy of the destination region (David *et al.*, 2007; Alim, 2021), with detrimental impacts for the aquaculture, fishing, and tourism (Hallegraeff *et al.*, 1993). The United Nations has also identified Harmful Aquatic Organisms and Pathogens (HAOP) as one of the four major threats against the oceans (David and Gollasch, 2015; Hess-Erga *et al.*, 2019).

In the early 1980s, the numerous aquatic species observed outside their natural habitats attracted the attention of international forums (Gollasch et al., 2007), the International Maritime Organization (IMO) thus proceeded in 2004 to approve the International Convention on the Management of Ballast Water and Sediments, through Resolution A.868 (Diasamidze et al., 2019), and was ratified by the Islamic Republic of Iran on 6 April 2011. (Zaideen, 2019). According to the Convention, all ships with a gross tonnage above 400 tons on international voyages to manage their ballast water and sediments up to a certain standard, comprising Regulation D1 for Ballast Water Exchange at a distance of at least 200 or 50 nautical miles from the nearest land, and depth of at least 200 meters open seas and oceans, in Regulation D2 for Ballast Water Performance, about the installation of Ballast Water Treatment Systems on ships up to the year 2024 (Rahman, 2017; Saglam and Duzgunes, 2018). The ballast water needs to be sampled

and analyzed to ensure compliance of ships with ballast water management requirements (Diasamidze Shotadze, 2019). The ballast water main contains different aquatic micropathogens, organisms and zooplanktons have been identified as second producers of organic resources, effective in energy transfer and food chain in aquatic species (Al-Yamani et al., 2009; Mustapha, 2009), while their distribution depends on physical parameters, such temperature, salinity, and turbidity (Sun et al, 2007).

Different studies conducted around the world have identified and reported the transfer of invasive and aquatic organisms by ships (Zaideen, 2019). As for the diversity and density of zooplankton in ballast water in the Persian Gulf. there are available, such as the identification of zooplankton in the ballast water of ships entering Imam Khomeini Port (Salami and Savari, 2017), which did not identify any invasive species among those observed. Another study considered the population diversity of zooplanktons on the northern coasts of Persian Gulf, and reported Centropages spp. and fish larvae to be of the highest and lowest density the zooplankton species, among respectively (Izadi et al., 2018). Similar studies on zooplankton have been conducted around the world, such Japan and Australia (Williams et al., 1988), Hong Kong Port (Chu et 1997), the Atlantic Ocean al., (Wonham et al., 2001), North Sea (Chandrasekera *et al.*, 2009), Colombo Port, Sri Lanka (David *et al.*, 2007), Koper Port, Slovenia (Desai *et al.*, 2018), Argentina Ports (Boltovskoy *et al.*, 2011), Chinese Ports (Wu *et al.*, 2017), Chesapeake Bay (Carney *et al.*, 2017), Malaysian Ports (Siang *et al.*, 2018), and California, US (Choi *et al.*, 2005).

The Persian Gulf is a semienclosed sea with an average depth of 36 meters, and high salinity and temperature (Naser, 2013; Nosrati-Ghods et al., 2017; Pazira et al. 2019), which is of ecological, political, natural, and economic significance, and hosts over 40 percent of world tankers every year (Rashtchi et al., 2013). After oil and petrochemical activities. fisheries are the most important economic activity conducted in this area (Mokhayer et al., 2017). Shahid Rajaee Port is located at the entrance of the Persian Gulf, Strait of Hormuz, and the gateway to international waters, with a cargo loading/discharge capacity of 100 million tons, and shouldering 55 percent of Iranian trades and 70 percent of transits (Mahpour et al., 2021). The high traffic of vessels at this port, however, also results in the entry of different non-indigenous and invasive species through the ballast water of ships. It is thus necessary to identify the threatening parameters for the marine ecosystems in this manner, intending to minimize such species invasions transferred by ballast water (Tjahjono et al., 2017). For this purpose, the present study investigated the diversity and density of zooplanktons as two parameters for predicting aquatic invasions through ballast water in Shahid Rajaee Port.

## Materials and methods

Shahid Rajaee Port is located in the Persian Gulf, Hormozgan province which was selected for the sampling of entered cargo ships (N: 27° 07′; E:

56° 04′). Sampling was done during two seasons, cold (winter 2017) and warm (summer 2018). The research period was selected to include warm and cold seasons, which could affect the type and number of incoming species. 24 ships from four regions including the Persian Gulf, East Indian Ocean, West Indian Ocean, and Northwest Indian Ocean were investigated in the Shahid Rajaee Port (Fig. 1).

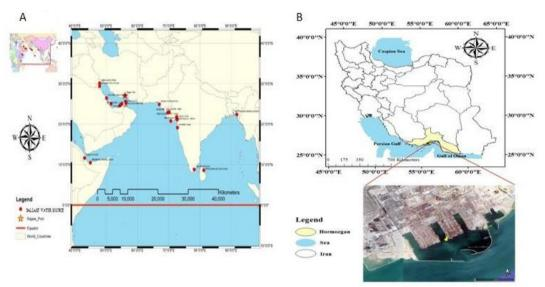


Figure 1: A) Geographical location of origin ports of entered ships to Shahid Rajaee Port; B) Geographical location of Shahid Rajaee Port in Hormozgan Province, Iran (Jafari et al., 2016)

The specifications of the surveyed ships are shown in Table 1. Desired parameters including temperature, salinity, pH, Total dissolved solids (TDS), and electrical conductivity (EC) were measured by the HQ40d multi-parameter device at the sampling site on ships. A sampling of zooplankton was performed according to the standard of MEPC 173 (58) method by filtering 300 liters of water by plankton net with a mesh size of 50

microns (MEPC, 2008; Boltovskoy et al., 2011; Siang et al., 2018). The samples were then fixed with 4% formalin and transferred to the laboratory. Identification and enumeration of zooplankton were performed using Bogorov chamber, **ECLIPSE** Nikon 80i inverted microscope, SMZ1500 Stereoscopic Microscope, and valid identification keys (Harris et al., 2000; Al-Yamani et al., 2011).

Table 1: Details of the studied ships at Shahid Rajaee Port, Hormozgan province, Iran.

No	Vessel Type	Ballast Water Source	Sample Point	Ballast Water Onboard (m³)	Region- Season- No
1	General Cargo	UMM QASR -IRAQ	Sample point	12511	PGW1
2	Bulk Carrier	SHUWAIKH -KUWAIT	Over flow (Air pipe)	11905	PGW2
3	Bulk Carrier	HAMAD - QATAR	Over flow (Air pipe)	15048	PGW3
4	OIL Tanker	JEBEL ALI - U.A.E	Over flow (Air pipe)	20923	PGS1
5	Bulk Carrier	MINA ZAYED - U.A.E	Over flow (Air pipe)	8511.26	PGS2
6	Bulk Carrier	UMM QASR - IRAQ	Over flow (Air pipe)	7923.62	PG-S-3
7	Container	MOMBASA - KENIA	Discharge valve in engine room	3337	EW1
8	General Cargo	MOMBASA -KENIA	Over flow (Air pipe)	6827	EW2
9	General Cargo	MOMBASA - KENIA	Over flow (Air pipe)	3279.26	EW3
10	Bulk Carrier	BERBERA - SOMALILAND	Over flow (Air pipe)	5528.84	ES1
11	Bulk Carrier	DJIBOTI PORT	Over flow (Air pipe)	13640	E-S-2
12	Bulk Carrier	DJIBOTI PORT	Over flow (Air pipe)	5165.4	E-S-3
13	Bulk Carrier	PORT PASIR GUNAYNG - MALAYSIA	Over flow (Air pipe)	11461.6	WW1
14	General Cargo	KENDAWANGAN - ENDONEZIA	Over flow (Air pipe)	11037	WW2
15	General Cargo	SINGAPORE PORT	Over flow (Air pipe)	14053.5	WW3
16	Bulk Carrier	SINGAPORE PORT	Over flow (Air pipe)	14393	WS1
17	General Cargo	SUNGAI PAKNING- ENDONEZIA	Over flow (Air pipe)	5520	WS2
18	OIL Tanker	SINGAPORE PORT	Over flow (Air pipe)	17576	WS3
19	OIL Tanker	TRINCOMALEE- SRILANKA	Over flow (Air pipe)	6172	NW1
20	OIL Tanker	MAGDALLA INDIA	Sample point	12780	NW2
21	Bulk Carrier	MUNDRA - INDIA	Sample point	11440	NW3
22	Bulk Carrier	CHITTAGONG- BANGLADESH	Over flow (Air pipe)	16138	NS1
23	Bulk Carrier	KARACHI-PAKISTAN	Over flow (Air pipe)	12947	NS2
24	Bulk Carrier	GMB DAHEJ PORT- INDIA	Over flow (Air pipe)	13502	NS3

<sup>\*</sup> PG: Persian Gulf; W: West Indian Ocean; E: East Indian Ocean; N: North West India n Ocean W: Winter 2017; S: Summer 2018

## Biodiversity indices

Shannon-Wiener (H') and Simpson indices (D) were used for calculation of seasonal diversity as follow (Washington, 1984),

$$H' = \sum_{i=1}^{s} Pi \ln Pi$$

$$D = \sum_{i=1}^{s} Pi^{2}$$

Where Pi is the relative abundance of the  $i^{th}$  taxon, S is the total number of

taxa, Jaccard  $(S_J)$  and Sørensen indices  $(S_S)$  were used for calculation of seasonal similarity as follow (Washington, 1984):

$$Sj = \frac{a}{(a+b+c)}$$

Where S<sub>J</sub> is the Jaccard similarity coefficient; a is the number of species common to (shared by) quadrats; b is the number of species unique to the first quadrat, and; c is the number of species unique to the second quadrat.

$$Ss = \frac{2a}{(2a+b+c)}$$

Where  $S_s$  is the Sorensen similarity coefficient, a is the number of species common to both quadrats, b is the number of species unique to the first quadrat, and c is the number of species unique to the second quadrat.

## Statistical analysis

The normality of the data was checked using the Kolmogorov-Smirnov test. Then, significant differences between treatments were considered by one-way analysis of variance (One-way ANOVA). Duncan's test was used at a significant level of 0.05 to compare means (Elliott and Woodward, 2007). Pearson correlation analysis multiple

range tests were used to compare the means. Shannon and Simpson diversity and Jaccard and Sorenson seasonal similarity indices of sampled zooplankton were calculated by PAST and Ecological Methodology software (Krebs and Charles. 2001). Correlation between species number, abundance, and diversity indices and factors was investigated by SPSS software version 21. Cluster diagram was drawn by PRIMER software version 5 and PCA test was done by PAST software (Anderson et al., 2019).

### **Results**

According to the results obtained, 57 zooplankton species, belonging to 8 phyla, 11 classes, 15 orders, and 35 families were identified, among which the Arthropoda phylum with 4 classes, 8 orders, and 25 families, 43 species, recorded the highest density during period the research (Table 2). Moreover. Acartiidae and Paracalanidae had the highest number of species (5 species) among the identified families.

Table 2: Systematic classification of identified zooplankton at Shahid Rajaee Port during cold (2017) and warm (2018) seasons, Hormozgan province, Iran.

Phylum	Class	Order	Family	Genus/species
Annelida	Polychaeta	Phyllodocida	Lopadorrhynchidae	Lopadorhynchus henseni Polychaeta larvae
Chaetognatha	Sagittoidea	Aphragmophora	Sagittidae	Sagitta enflata Sagitta regularis
Chordata	Appendicularia	Copelata	Oikopleuridae Fritillariidae	Oikopleura dioica Appendicularia sicula
Chordata	Actinopteri	perciform	-	Fish larvae

Table 2 (continued):

Phylum	Class	Order	Family	Genus/species
Ciliophora	Oligotrichea	Choreotrichida	Codonellidae	Tintinnopsis gracilis
			Rhabdonellidae	Protorhabdonella simplex
			Tintinnidae	Amphorides amphora
				Dadayiella cuspis
			Ptychocylididae	Favella sp.
Cnidaria	Hydrozoa	Siphonophorae	Diphyidae	Diphyes chamissonis
Ctenophora	Tentaculata	Cydippida	Pleurobrachiidae	Pleurobrachia pileus
Arthropoda	Ostracoda	Myodocopida	Cypridinidae	Cypridina sp.
	Branchiopoda	Ctenopoda	Sididae	Penilia sp.
	Hexanauplia	Calanoida	Calanidae	Canthocalanus pauper
			Paracalanidae	Acrocalanus gibber
				Paracalanus indicus
				Paracalanus sp.
				Parvocalanus
				crassirostris Parvocalanus elegans
			Pontellidae	Pontella investigatoris
			Tontemate	Calanopia elliptica
		~		•
Arthropoda	Hexanauplia	Calanoida	Pontellidae	Labidocera bengalensis
				Labidocera kroyeri
				Pontellopsis herdmani
			Clausocalanidae	Clausocalanus minor
			Eucalanidae	Euchaeta concinna
			Centropagidae	Centropages furcatus
				Centropages
			Pseudodiaptomidae	tenuiremis Pseudodiaptomus
			Temoridae	arabicus Temora turbinata
			Candaciidae	Candacia bradyi
			Acartiidae	Acartia fossae
				Acartia amboinensis
				Acartia ohtsukai
				Acartiella faoensis
				cf Acartia sp.
			Tortanidae	Tortanus barbatus
		Cyclopoida	Oithonidae	Oithona simplex

Table 2 (continued):

Phylum	Class	Order	Family	Genus/species
				Oithona nana
				Oithona brevicornis
			Sapphirinidae	Sapphirina nigromaculata
			Corycaeidae	Corycaeus andrewsi
		Harpacticoida	Ectinosomatidae	cf Microsetella sp.
			Miraciidae	Macrosetella gracilis
			Tachidiidae	Euterpina acutifrons
			Peltidiidae	Clytemnestra scutellata
	Malacostraca		Mysidae	Rhopalophthalmus sp.
		Decapoda	Luciferidae	Lucifer hanseni
			Parthenopidae	Parthenope sp.
			Porcellanidae	Pachycheles sp.
		Stomatopoda	-	Stomatopoda larva
			Cyclopidae	Nauplius sp.
Mollusca	Bivalva	-	-	Bivalvia Iarvae

All the 24 incoming ships to Shahid Rajaee Port (Persian Gulf) under study carried zooplanktons in their ballast water. The comparison of the observed zooplanktons based ballast water uptake locations and seasons is in Table 3. The number of species present in ship tanks in the two cold and warm seasons was 30 species on ships arriving from the Persian Gulf, 32 species on ships arriving from the Western Indian Ocean, 34 species on ships arriving from the Eastern Indian Ocean, and 24 species on ships arriving from the Northwestern Indian Ocean. According to these results, the ballast water of ships from the Eastern Indian Ocean also had a higher number of species and abundances in the ballast

water reservoirs. Among the identified species. **Tintinnopsis** gracilis. Protorhabdonella simplex, Paracalanus indicus.. Parvocalanus crassirostris and Acartia amboinensis were the most abundant According to **Table** 3. specific species in Appendicularia sicula, Paracalanus indicus, Tintinnopsis gracilis, Oithona simplex in the Persian Gulf region, Protorhabdonella simplex, Centropages furcatus, Acartia amboinensis and Tortanus barbatus in east, Centropages the furcatus, concinna, Euchaeta Euterpina acutifrons and Parvocalanus crassirostris in the west, and Favella sp. and Parvocalanus elegans in the northwest region were identified in both warm and cold seasons.

Tintinnopsis gracilis was present in all regions except Northwest Indian Ocean Summer and Parvocalanus

*crassirostris* in all regions except Persian Gulf Summer in both warm and cold seasons.

Table 3: Comparison of presence (+) and absence (-) of identified zooplanktons at Shahid Rajaee Port during cold and warm seasons, Hormozgan Province, Iran

Indian Ocean **Indian Ocean Indian Ocean Persian Gulf** (West) (East) (North West) Zooplankton Winter Summer Winter Summer Winter Summer Winter Summer Acartia amboinensis Acartia fossae Acartia ohtsukai Acartiella faoensis Acrocalanus gibber Amphorides amphora Appendicularia sicula Bivalvia Iarvae Calanopia elliptica Candacia bradyi Canthocalanus pauper Centropages furcatus Centropages tenuiremis cf Acartia sp. cf Microsetella sp. Clausocalanus minor Clytemnestra scutellata Corycaeus andrewsi Cypridina sp. Dadayiella cuspis Diphyes chamissonis Euchaeta concinna Euchaeta rimana Euterpina acutifrons Favella sp. Fish larvae. Labidocera bengalensis Labidocera kroyeri Lopadorhynchus henseni Lucifer hanseni Macrosetella gracilis Nauplius sp. Oikopleura dioica Oithona brevicornis Oithona nana Oithona simplex Pachycheles sp. Paracalanus indicus Paracalanus sp.

**Table 3 (continued):** 

Zooplankton	Persian Gulf		Indian Ocean (West)		Indian Ocean (East)		Indian Ocean (North West)	
1	Winter	Summer	Winter	Summer	Winter	Summer	Winter	Summer
Parthenope sp.				+				
Parvocalanus crassirostris	+		+	+	+	+	+	+
Parvocalanus elegans		+				+		+
Penilia sp.	+	+						
Pleurobrachia pileus			+					
Polychaeta larvae	+				+			
Pontella investigatoris		+					+	
Pontellopsis herdmani			+	+		+		
Protorhabdonella simplex	+	+	+		+	+		
Pseudodiaptomus ardjuna				+				
Rhopalophthalmus sp.					+	+		
Sagitta enflata	+	+				+		
Sagitta regularis		+	+		+		+	+
Sapphirina nigromaculata	+			+				
stomatopoda larva				+				
Temora turbinata			+	+		+		+
Tintinnopsis gracilis	+	+	+	+	+	+	+	
Tortanus barbatus					+	+		+

The highest abundance percentage of zooplankton during the study period was related to the Arthropoda (Fig. 2) and the highest number and abundance of zooplankton during the warm and cold seasons were related to Ciliophora and Arthropoda orders, respectively (Fig. 2; B: Warm Season; C: Cold Season).

According to Figure 3, Arthropoda and Ciliophora phyla had the highest density in the ballast water ships arriving from the Eastern and Western Indian oceans.

During the summer, ships arriving from the Eastern Indian Ocean carried the largest number of zooplanktons in their ballast water, and ships arriving from the Western Indian Ocean during the winter. The lowest numbers of zooplankton were observed on ships arriving from the Northwestern Indian Ocean (Fig. 4).

Based on the results of ANOVA, the temperature changes between different seasons and sampling ships were significantly different (p<0.05). The results of comparing the seasonal and average of environmental factors showed that there is a significant difference between the factors measured during the seasons and between sampling ships (P <0.05) (Table 4).

The comparison of the average number of species in seasons, the abundance of zooplankton, and diversity indices showed that there is a significant difference between these indices (except Shannon-Wiener index) during the seasons and between

sampling ships (p<0.05) (Table 5).

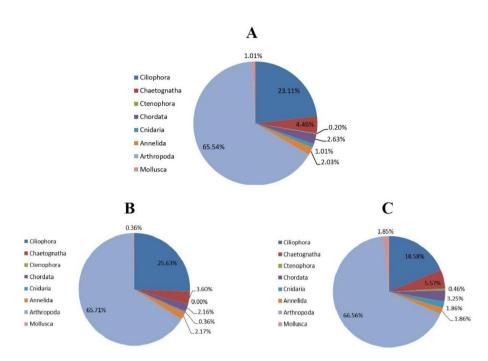


Figure 2: A) Abundance percentage of the identified zooplankton phyla in the ballast water of ships entering in Shahid Rajaee Port; B) Warm Season; C) Cold Season.

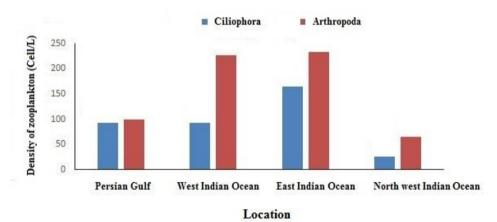


Figure 3: Main phyla of zooplankton sampled by origin in Shahid Rajaee Port, Hormozgan, Iran.

## Pearson correlation and PCA

The results of Pearson correlation analysis between the measured factors with the number of species, the abundance of zooplankton, and diversity indices are shown in Table 6. The results of the Pearson correlation test showed that there was a negative correlation between the measured pH

parameter and the frequency of zooplankton (p<0.01). There was also a positive correlation between EC and Shannon diversity index (p<0.05) (Table 6). Also, PCA test results showed that EC, temperature, salinity, and TDS factors had the most impact in stations with the highest number of species and abundance of zooplankton

such as WW1, WW2, WW3, WS1, WS2, WS3, ES2, ES3, PGW2, PGW3, PGS2, NS1, and NS2 (Persian Gulf Winter (PGW), Persian Gulf Summer (PGS), West Indian Ocean Winter (WW), West Indian Ocean

Summer (WS), East Indian Ocean Winter (EW), East Indian Ocean Summer (ES), Northwest Indian Ocean Winter (NW), Northwest Indian Ocean Summer (NS) (Fig. 5).

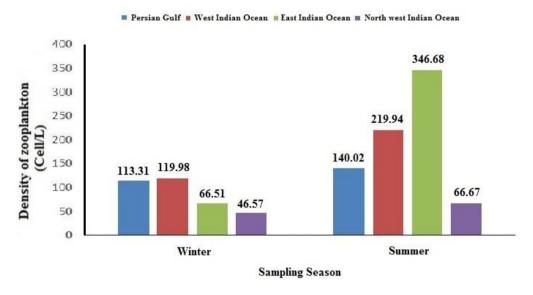


Figure 4: Effect of origin on the abundance of zooplankton (Cells per Liter) entering the ballast waters of Shahid Rajaee Port, Hormozgan, Iran.

Table 4: Comparison (Mean±SE) of measured factors at Shahid Rajaee Port during cold and warm seasons, Hormozgan province, Iran.

warm seasons, normozgan province, nan.									
Location	Season	Temperature	Salinity	pН	*TDS	EC**			
Persian	Winter	26.43±1.81 <sup>b</sup>	38.33±0.26 <sup>a</sup>	$7.84\pm0.05^{ab}$	37.16±0.63a	55.66±1.48 <sup>ab</sup>			
Gulf	Summer	$37.8\pm0.36^{a}$	$38.16\pm0.98^{a}$	$7.81\pm0.05^{b}$	$37.6 \pm 1.02^a$	58.5±1.38 <sup>a</sup>			
West	Winter	$28.36 \pm 0.16^{b}$	$35.46 \pm 0.4^{ab}$	$8.1\pm0.05^{ab}$	$34.06\pm0.42^{a}$	$58.56 \pm 0.34^{a}$			
Indian Ocean	Summer	$37.43\pm0.6^{a}$	36.36±0.92 <sup>ab</sup>	$7.76\pm0.23^{b}$	33.73±1.11 <sup>a</sup>	56±2.1 <sup>ab</sup>			
East	Winter	$28.7 \pm 0.57^{b}$	$33.33 \pm 0.36^{b}$	$7.87 \pm 0.02^{ab}$	$32.64 \pm 0.22^a$	$51.4 \pm 0.25^{b}$			
Indian Ocean	Summer	40.06±0.57 <sup>a</sup>	$35.46 \pm 0.35^{ab}$	8.23±0.07 <sup>a</sup>	36.36±0.59 <sup>a</sup>	$56.4{\pm}1.28^{ab}$			
North West	Winter	28.06±1.66 <sup>b</sup>	$34.76\pm1.61^{ab}$	7.95±0.03 <sup>ab</sup>	35.7±2.43 <sup>a</sup>	52.43±2.86 <sup>ab</sup>			
Indian Ocean	Summer	39.13±1.09 <sup>a</sup>	33.5±1.84 <sup>b</sup>	8.04±0.05ab	37.06±2.24 <sup>a</sup>	$52.08\pm1.68^{ab}$			

The same letters mean no difference and different letters mean a significant difference at the 5% level between experimental regions.\* EC: Electrical conductivity \*\*TDS: Total dissolved solids.

## Similarity

The results of the similarity test by Jaccard and Sorenson similarity indices showed that the highest similarity between WW and ES (Jaccard: 0.41 and Sorenson: 0.582) and the lowest similarity between WS and EW (Jaccard: 0.1 and Sorenson: 0.182) and WS and NW (Jaccard: 0.1 and Sorenson: 0.182) were observed

(Table 7). Also, the results of the cluster diagram showed that there was the highest similarity between WW and ES at the level of 54% and the

lowest similarity between NW at the level of 24% with other regions (Fig. 6).

Table 5: Comparison (Mean±SE) of Taxa, Individual, Simpson and Shannon diversity indices at Shahid Rajaee Port during cold and warm seasons, Hormozgan province, Iran

Location	Season	Taxa	Individual	Simpson	Shannon
Dansian Calf	Winter	8±2.64 <sup>abc</sup>	6.1±2.89 <sup>a</sup>	$0.8\pm0.04^{ab}$	1.82±0.28 <sup>a</sup>
Persian Gulf	Summer	$6\pm1.52^{bc}$	$35.66\pm25.65^{ab}$	$0.66\pm0.08^{a}$	$1.39\pm0.27^{a}$
West Indian	Winter	$10.66 \pm 1.45^{ab}$	$7.01\pm1.52^{a}$	$0.86 \pm 0.01^{ab}$	$2.16\pm0.14^{a}$
Ocean	Summer	$9.33 \pm 1.45^{abc}$	$48\pm39.35^{a}$	$0.85\pm0.02^{a}$	$2.06\pm0.17^{a}$
East Indian	Winter	$5.33\pm1.2^{bc}$	$6.77 \pm 4.48^{ab}$	$0.73\pm0.05^{ab}$	1.46±0.21a
Ocean	Summer	$12.33\pm1.2^{a}$	$11.44\pm3.49^{a}$	$0.84\pm0.04^{a}$	2.17±0.23a
North West	Winter	$4\pm2.51^{c}$	$2.53\pm1.73^{b}$	$0.43\pm0.25^{b}$	$0.9\pm0.61^{a}$
Indian Ocean	Summer	$4.66 \pm 1.76^{bc}$	$3.99 \pm 1.37^{ab}$	$0.67\pm0.09^{ab}$	1.3±0.36 <sup>a</sup>

The same letters mean no difference and different letters mean a significant difference at the 5% level between experimental regions.

Table 6: Pearson correlation between measured factors with Taxa, Individual, Simpson, and Shannon diversity indices at Shahid Rajaee Port during cold and warm seasons, Hormozgan province, Iran.

**Zooplankton Correlation Taxa Abundance Simpson** Shannon Pearson Correlation 0.288 0.333 0.246 0.257 Temperature 0.225 Sig. (2-tailed) 0.172 0.112 0.246 N 24 24 24 24 Pearson Correlation 0.074 0.307 0.065 0.074 0.144 Salinity Sig. (2-tailed) 0.730 0.764 0.730 N 24 24 24 24 Pearson Correlation 0.089 -0.665\*\* 0.026 0.019 pH Sig. (2-tailed) 0.680 0.000 0.906 0.930 N 24 24 24 24 Pearson Correlation 0.215 0.176 0.126 0.265 **TDS** Sig. (2-tailed) 0.412 0.558 0.210 0.312 24 N 24 24 24 Pearson Correlation  $0.413^{*}$ 0.178 0.388  $0.425^{*}$ EC Sig. (2-tailed) 0.045 0.405 0.061 0.038 24 24 24 24

<sup>\*\*</sup> Correlation is significant at the 0.01 level (2-tailed); \* Correlation is significant at the 0.05 level (2-tailed).

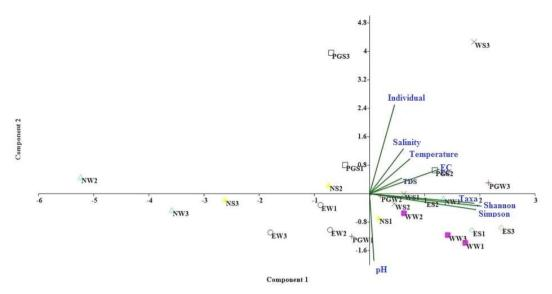


Figure 5: Principle Component Analysis (PCA) based on the measured factors, Taxa, Individual, Simpson, and Shannon diversity indices at Shahid Rajaee Port during cold and warm seasons, Hormozgan province, Iran. Persian Gulf Winter (PGW), Persian Gulf Summer (PGS), West Indian Ocean Winter (WW), West Indian Ocean Summer (WS), East Indian Ocean Winter (EW), East Indian Ocean Summer (ES), Northwest Indian Ocean Winter (NW), Northwest Indian Ocean Summer (NS).

Table 7: Similarity comparison of sampled zooplankton at Shahid Rajaee Port during cold and warm seasons, Hormozgan Province, Iran

Region and Season	Index	PGW	PGS	ww	ws	EW	ES	NW	NS
DOW	Jaccard	1	0.267	0.278	0.265	0.214	0.3	0.133	0.207
PGW	Sorenson	1	0.421	0.435	0.419	0.353	0.462	0.235	0.343
PGS	Jaccard		1	0.182	0.156	0.16	0.237	0.174	0.2
PUS	Sorenson		1	0.308	0.27	0.276	0.383	0.296	0.333
ww	Jaccard			1	0.136	0.194	0.41	0.2	0.226
VV VV	Sorenson			1	0.24	0.324	0.582	0.333	0.368
WC	Jaccard				1	0.1	0.333	<u>0.1</u>	0.207
WS	Sorenson				1	0.182	0.5	0.182	0.343
EW	Jaccard					1	0.303	0.19	0.174
EW	Sorenson					1	0.465	0.32	0.296
ES	Jaccard						1	0.132	0.184
ES	Sorenson						1	0.233	0.311
NW	Jaccard							1	0.182
IN W	Sorenson							1	0.308
NC	Jaccard								1
NS	Sorenson								1

Persian Gulf Winter (PGW), Persian Gulf Summer (PGS), West Indian Ocean Winter (WW), West Indian Ocean Summer (WS), East Indian Ocean Winter (EW), East Indian Ocean Summer (ES), Northwest Indian Ocean Winter (NW), Northwest Indian Ocean Summer (NS).




Figure 6: Seasonal similarity comparison of sampled zooplankton at Shahid Rajaee Port during cold and warm seasons, Hormozgan province, Iran. Persian Gulf Winter (PGW), Persian Gulf Summer (PGS), West Indian Ocean Winter (WW), West Indian Ocean Summer (WS), East Indian Ocean Winter (EW), East Indian Ocean Summer (ES), Northwest Indian Ocean Winter (NW), Northwest Indian Ocean Summer (NS).

#### Discussion

The results of some studies have shown that non-biological parameters such as transparency, pH, and the temperature in proportion to seasonal fluctuations affect the diversity and abundance of planktonic communities (Gabyshev and Gabyshevav, 2019). The measured temperatures of the tanks were in the temperature range of the Persian Gulf and were close to previous studies in this field (Nosrati-Ghods et al., 2017). In total, the salinity of the measured water samples of the reservoirs was close to the salinity reported in the waters of the Persian Gulf and the Sea of Oman (Gwarmbeddin Mosavi and 2019). Dehmordi, The changes observed in the pH of the reservoir water ballast are usually due to the water nature of the oceans, which is currently alkaline (Taneez et al., 2015). Due to the acidification of the seas due to human activities and the fact that the Persian Gulf is a semiclosed sea and has a high potential for acidification, this range of pH does not pose a problem in the marine ecosystem (Kuffner *et al.*, 2008).

During this study, 8 phyla, 11 classes, 15 orders, 35 families, and 57 species of zooplanktonic communities were identified that arthropod had the species diversity, which highest conformed to the results obtained for waters of Bandar Abbas (Sadeghi et al., 2018), and those on Saudi Coasts (Aziz et al., 2003). Also, Acartiidae and Paracalanidae with 5 species had the highest number of species. In the study of Rezaei et al. (2010) on the zooplankton transmitted through the water ballast of ships in Shahid Rajaee Port in Bandar Abbas, 25 genera and species from 9 families including Oncaeidae, Oithonidae, Tachidiidae, Sagittidae, Eucalanidae Temoridae, Centropagidae, Paracalanidae, Acartiidae were identified. In the

study Salami and Savari (2017) on the identification of zooplankton groups transferred by water discharge of incoming ships to Imam Khomeini Port, a total of 21 families and 81 genera were reported, including 11 families Oithonidae. Oithonidae. Ectinosomatidae. Paracalanidae. PontellidadSididae. Sapphirinidae. Codonellidae. Oikopleuridae, Diphyidae, Oncaeidae, and Acartiidae which had the highest frequency. Zooplankton populations in ballast tanks may be affected by factors such as lack of light, adverse effects of non-living changes, water movements in the tank. shortages, travel time, and vibrations caused by the ship's engine (Gollasch et al., 2000). The diversity of species within ballast tanks can affect the environment and the region where the ballast water change operation has been performed (Chandy et al., 1991; Carter et al., 2005; McCollin et al., 2007; Kumar et al., 2020).

Zooplankton was found in all 24 ships entering the port of Shahid Rajaee (Persian Gulf). The number of species in the ballast water of ships originating in the Persian Gulf included 30 species, the Western Indian Ocean included 31 species, the Eastern Indian Ocean included 34 species and the Northwestern Indian Ocean included 21 species during the two cold and warm seasons. Some families of copepods (such Oithonidae simplex) are common species in the Persian Gulf and the Gulf of Oman. The highest similarity

was observed between the identified species in the ballast water of ships originating in the Eastern Indian Ocean in the warm season and the Western Indian Ocean in winter due to the flow of water during the summer monsoon to the east and west (Gollasch et al., 2000). The least similarity was observed between the identified species in the northwest. The reason for the low number of species can be due to the ballast water treatment in ships No. 20 and 21 that entered the Shahid Rajaee Port from India. In this study, the 57 zooplankton species observed in the ballast water of ships entering Shahid Rajaee Port were considered as indigenous species, previously reported by Al-Yamani et al. (2011) in a similar study. Liu et al. (2019) reported that the risk of species transfers by different types of ships entering the port of Kaohsiung in Taiwan is the same. Due to the lack of invasive species among the studied samples, the implementation of the reservoir ballast water exchange method can be appropriate moderate the risk of transmission of invasive species, and Ship balance water management should always be monitored because cysts may be present in ship floor sediments and may grow up to six months later (Hallegraeff, 1998; Tolian et al., 2021). However, due to the tolerance a wide range of different physicochemical environmental factors by different microorganisms and also the possibility of their flourishing even in small numbers, it is recommended to use mechanical (such as filtration and separation), physical (such as sterilization by ozone, heat, electric currents and ultra-violet light) and chemical (such as adding biocides to ballast water, or combination of several treatment systems (with accurate and complete implementation of reservoir water change method (Chen et al., 2021). Some researchers also consider the use of physical and chemical water treatment methods of ship ballast to be effective in eliminating invasive (Tokus, 2019). aquatic species However, the type of treatment system used depends on factors such as installation and maintenance costs, type of vessel, age of the vessel, and the region (Vorkapić et al. 2018). This is especially necessary for ships operating outside the Persian Gulf to change their ballast water. Also, the number of plankton species found in the ballast tanks due to sampling problems such as the large volume of water balance, shape, size, and the number of ballast tanks. uneven distribution. and their specific behavior in the tanks do not indicate the actual number of transferred species (Tolian et al., 2021). These limitations can be considered a challenge for future studies.

Therefore, due to the existing limitations and the lack of seasons effect on the density of species transported by the water ballast of ships (p>0.05), the results of this study point to the effective

performance of the present methods for ballast water management in reducing the risk of micro-organism invasions, and their compatibility with the special conditions of the Persian Gulf with high salinity and should temperature. There be monitoring programs on the water quality of water ballast tanks to prevent the entry of invasive species all seasons. Considering the potential growth of cysts and larvae, this can be construed as a threat against ecosystems. This information can be used as valuable information to assess the early risks of invasive species in the future and be an important tool for performing assessment and measurement of water ballast management.

According to the results obtained, Ship ballast water is one of the factors transferring different zooplankton species from the origin of the ship to the Persian Gulf. The results showed that the transferred species from the waters of the East. West. Northeast of the Indian Ocean and other parts of the Persian Gulf to the waters of Rajai Port are similar to the species of the Persian Gulf and the invasive species or Non-natives were not identified among them. It is noteworthy that the Persian Gulf has a more acidic pH and higher salinity than the Indian Ocean, which reduces the survival of zooplankton. However, there is always a risk that invasive or resistant species will enter the ballast water tanks and become a major threat to the ecosystem by adapting to the environment. Therefore, continuous management and monitoring of ballast water is an important issue.

#### References

- Ali, M., Al-Yamani, F. and Khalaf, T.A., 2009. Observation of *Acartia* (Acartiella) *faoensis* (Copepoda, Calanoida, Acartiidae) near Bubiyan Island in the north of Kuwait. *Crustaceana*, 82(8), 1073-1077.
  - DOI:10.1163/156854009X448871
- Alim, M.A., 2021. Climate change and its challenges for the marine environment with special reference to ecological aspects in Bangladesh. *International Journal of Maritime Crime and Security*, 2(1), 32-47. DOI: 10.1017/9781108684644.033
- Al-Yamani, F.Y., Skryabin, V., Gubanova, A., Khvorov, S. and Prusova, I., 2011. Marine zooplankton practical guide. (Volumes I and II). Kuwait Institute for Scientific Research, Kuwait, 399P.
- Anderson, M., Gorley, R.N. and Clarke, K.P., 2019. for Primer: Guide to Software and Statistical Methods; PRIMER-e: Plymouth, UK, 2008.
- Azis, P.A., Al-Tisan, I.A., Daili, M.A., Green, T.N., Dalvi, A.G.I. and Javeed, M.A., 2003. Chlorophyll and plankton of the Gulf coastal waters of Saudi Arabia bordering a desalination plant. *Desalination*, 154(3), 291-

- 302. DOI: 10.1016/S0011-9164(03)80044-9
- Boltovskoy, D., Almada, P. and Correa, N., 2011. Biological invasions: assessment of threat from ballast-water discharge in Patagonian (Argentina) ports. *Environmental Science & Policy*, 14(5), 578-583. DOI:10.1016/j.envsci.2011.03.007
- Carter, C.M., Ross, A.H., Schiel, D.R., Howard-Williams, C. and B., 2005. In Havden, situ microcosm experiments on the influence of nitrate and light on phytoplankton community composition. **Journal** Experimental Marine Biology and 326(1),Ecology, 1-13. DOI: 10.1016/j.jembe.2005.05.006
- Carney, K.J., Minton, M.S., Holzer, K.K., Miller, A.W., McCann, L.D. and Ruiz, G.M., 2017. Evaluating the combined effects of ballast water management and trade dynamics on transfers of marine organisms by ships. *PloS one*, 12(3), e0172468. DOI: 10.1371/journal.pone.017246
- Chandrasekera, W.U. and Fernando, M.A.S.T., 2009.
  Accidental introduction of alien plankton into the Sri Lankan coastal zone through ballast water of cargo ships. *Sri Lanka Journal of Aquatic Sciences*, 14(87), 87-103.
- Chandy, J.P., Al-Tisan I., Munshi, H.A. and El Reheim, H.A., 1991.

  Marine phytoplankton: A study on

- seasonal abundance and distribution in Al-Jubail. *Research Activities and Studies*, 2, 300-335.
- Chen, N., Yang, Z. and Luo, W., **2021.** The Working Principle of **Ballast** Water Management System. In Development and **Implementation** of Ship BWMS (pp. 15-25). Springer, Singapore. DOI: 10.1007/978-981-33-6865-1 3
- Choi, K.H., Kimmerer, W., Smith, G., Ruiz, G.M. and Lion, K., 2005. Post-exchange zooplankton in ballast water of ships entering the San Francisco Estuary. *Journal of Plankton Research*, 27(7), 707-714. DOI: 10.1093/plankt/fbi044
- Chu, K.H., Tam, P.F., Fung, C.H. and Chen, Q.C., 1997. A biological survey of ballast water in container ships entering Hong Kong. In Asia-Pacific Conference on Science and Management of Coastal Environment (pp. 201-206). Springer, Dordrecht.
- David, M., Gollasch, S., Cabrini, M., Perkovič, M., Bošnjak, D. and Virgilio, D., 2007. Results first ballast from the water sampling study in the Mediterranean Sea-the Port of Koper study. Marine **Pollution** Bulletin, 54(1), 53-65. DOI:10.1016/j.marpolbul.2006.08. 041
- David, M., Gollasch, S. and Hewitt, C., 2015. Global maritime transport and ballast water management. Springer, 306P.

- Netherlands. DOI: 0.1007/978-94-017-9367-4
- Demirel, H., Akyuz, E., Celik, E. and Alarcin, F., 2019. An interval type-2 fuzzy Qualiflex approach to measure performance effectiveness of ballast water treatment (BWT) system on-board ship. *Ships and Offshore Structures*, 14(7), 675-683. DOI: 10.1080/17445302.2018.1551851
- D., Desai, D.V., Narale, Khandeparker, L. and Anil, A.C., 2018. Potential ballast water transfer of organisms from the west to the east coast of India: insights through on board sampling. Journal of sea research, 133, 88-99. DOI:
- Diasamidze, M. and Shotadze, A., 2019. Ballast water management and their system processing. Fundamental and applied researches in practice of leading scientific schools, 31(1), pp.58-60.

10.1016/j.seares.2017.03.010

DOI:10.33531/farplss.2019.1.11

- Elliott, A.C. and Woodward, W.A., 2007. Statistical analysis quick reference guidebook: With SPSS examples. Sage.
- Gabyshev, V.A. and Gabysheva, **O.I., 2019.** Assessing the Key Environmental **Factors** in the Formation of Phytoplankton **Spatial** Structure in Large Subarctic Rivers (East Siberia). *Water Resources*, 46(4), 563-570. DOI:

10.1134/S0097807819040092

- Ghotbeddin, N. and Mosavi Dehmordi, L., 2019. Investigation of physicochemical factors, chl-a and primary production Mahshahr Creeks (Northwest Persian Gulf). Iranian Journal of Fisheries and Sciences, 18(1), 83-94. DOI: 10.22092/ijfs.2018.117467
- Gollasch, S., 1997. Removal of barriers to the effective implementation of ballast water control and management measures in developing countries. Report of GEF/IMO/UNDP Project, IMO, London.
- Gollasch, S., Rosenthal, H., Botnen, Hamer, J., Laing, Leppäkoski, E., Macdonald, E., Minchin, D., Nauke, M., Olenin, S.. S. and Utting, 2000. Fluctuations of Zooplankton Taxa **Ballast** in Water during Short-Termand Long-Term Ocean-Going Voyages. **International** Review Hydrobiology: A Journal Covering all Aspects of Limnology and *Marine Biology*, 85(**5-6**), 597-608. DOI: 10.1002/1522-2632
- Gollasch, S., David, M., Voigt, M., Dragsund, E., Hewitt, C. and Fukuyo, Y., 2007. Critical review of the IMO international convention on the management of ships' ballast water and sediments. *Harmful Algae*, 6(4), 585-600.

DOI:10.1016/j.hal.2006.12.009

Grob, C. and Pollet, B.G., 2016.

Regrowth in ship's ballast water

- tanks: Think again!. *Marine Pollution Bulletin*, 109(1), 46-48. DOI:
- 10.1016/j.marpolbul.2016.04.061
- Hallegraeff, G.M., 1993. A review of harmful algal blooms and their apparent global increase. *Phycologia*, 32(2), 79-99. DOI: 10.2216/i0031-8884-32-2-79.1
- Hallegraeff, G.M., 1998. Transport of toxic dinoflagellates via ships ballast water: bioeconomic risk assessment and efficacy of possible ballast water management strategies. *Marine Ecology Progress Series*, 168, 297-309. DOI: 10.3354/meps168297
- Harris, R., Wiebe, P., Lenz, J., Skjoldal, H.R. and Huntley, M., 2000. ICES zooplankton methodology manual. Elsevier.
- Hess-Erga, O.K., Moreno-Andrés, J., Enger, Ø. and Vadstein, O., 2019. Microorganisms in ballast water: disinfection, community dynamics, and implications for management. *Science of the Total Environment*, 657,704-716. DOI: 10.1016/j.scitotenv.2018.12.004
- Dobaradaran, Izadi, A., S., Nabipour, I., Karbasdehi, V.N., Abedi, E., Darabi, H., Ansarizadeh, M. and Ramavandi, B., 2018. Data on diversity and abundance of zooplanktons along the northern part of the Persian Gulf, Iran. Data In Brief, 19, 1418-1422. DOI: 10.1016/j.dib.2018.06.012

- Jafari, A., Givehchi, S. and Nasrabadi, M., 2016. Human health risk assessment in Shahid Rajaee container terminal. *Open Journal of Ecology*, 6(11), 686-698. DOI: 10.4236/oje.2016.611063
- Krebs, C.J. and Charles, J., 2001.

  Programs for Ecological

  Methodology, second
  edition. Department of Zoology,
  University of British Colombia,
  Vancouver, BC Canada.
- Kuffner, B.I., Andersson, A.J., Jokiel, P.L., Rodgers, K.S. and Mackenzie, F.T., 2008. Decreased abundance of crustose coralline algae due to ocean acidification. *Nature Geoscience*, 1, 114-117. DOI:10.1371/journal.pone.008767
- Kumar, P.S., Kumaraswami, M., P., **G.D.**. Ezhilarasan, Rao, Sivasankar, R., Rao, V.R. and Ramu, K., 2020. Blooming of Gonyaulax polygramma along the southeastern Arabian Sea: Influence of upwelling dynamics and anthropogenic activities. Marine Pollution Bulletin, 151, 110817. DOI: 10.1016/j.marpolbul.2019.110817
- Lakshmi, E., Priya, M. and Achari, V.S., 2021. An overview on the treatment of ballast water in ships. *Ocean and Coastal Management*, 199, 105296. DOI:10.1016/j.ocecoaman.2020.10 5296
- Liu, T.K., Chen, Y.S. and Su, P.H., 2019. Utilizing the environmental

- and vessel factors to assess the risk of nonindigenous species introduced by Ships' Ballast Water. *In OCEANS 2019-Marseille*, (1-5), IEEE.
- DOI: 10.1109/OCEANSE.2019.88 67092
- Mahpour, A., Nazifi, A. and Amiri, A.M., 2021. Development of Optimization Model to Reduce Unloading and Loading Time at Berth in Container Ports. *Iranian Journal of Science and Technology, Transactions of Civil Engineering*, 1-10. DOI: 10.1007/s40996-021-00590-2
- McCollin, T., Shanks, A.M. and Dunn, J., 2007. The efficiency of regional ballast water exchange: Changes in phytoplankton abundance and diversity. *Harmful Algae*, 6(4), 531-546. DOI: 10.1016/j.hal.2006.04.015
- MEPC, R., 2008. Guidelines for Ballast Water Sampling (G2). International Maritime Organization, London.
- Mohammadkhanloo, K. and Ghassemi, H., 2017. Critical Review of the IMO on Ballast Water Convention and its Impact on Shipping. International Journal of Multidisciplinary Sciences and Engineering, 8(2), 29-33. ISSN: 2045-7057
- Mokhayer, Z., Mousavi Nadushan, R., Rabbaniha, M., Fatemi, M.R. and Jamili, S., 2017. Community composition and diversity of zooplankton in the northwest

- Persian Gulf. *Iranian Journal of Fisheries Sciences*, 16(2), 722-732.
- Mustapha, M.K., 2009. Zooplankton assemblage of Oyun Reservoir, Offa, Nigeria. *Revista de Biologia Tropical*, 57(4), 1027-1047. DOI: 10.15517/rbt.v57i4.5444
- Naser, H.A., 2013. Assessment and management of heavy metal pollution in the marine environment of the Arabian Gulf: a review. *Marine Pollution Bulletin*, 72(1), 6-13. DOI:10.1016/j.marpolbul.2013.04. 030
- Nosrati-Ghods, N., Ghadiri, M. and Früh, W.G., 2017. Management and environmental risk study of the physicochemical parameters of ballast water. *Marine Pollution Bulletin*, 114(1), 428-438. DOI: 10.1016/j.marpolbul.2016.09.062
- Pazira, A.R., Salehi, H. and Obeidi, R., 2019. Identification and investigation of species diversity and richness of the Gastropoda in intertidal zone of Bushehr Port coastal area (the Persian Gulf waters). *Iranian Journal of Fisheries Sciences*, 18(2), 355-370. DOI: 10.22092/ijfs.2018.117729
- Raaymakers, S., 2002. The ballast water problem: global ecological, economic and human health impacts. *In RECSO/IMO Joint Seminar on Tanker Ballast Water Management and Technologies*, pp. 16-18.
- **Rahman, S., 2017**. Implementation of Ballast Water Management plan in ships through ballast water

- exchange system. *Procedia Engineering*, 194, 323-329. DOI: 10.1016/j.proeng.2017.08.152
- Rashtchi, R., Karbassi, A.R., Mozafari, H. and Moradpour Tayebi, E., 2013. Investigation of polluting industries and oil waste reception facility in Khark Island in Persian Gulf. *Technical Journal of Engineering and Applied Sciences*, 3(14), 1346-1349. ISSN 2051-0853
- Rezaei, A., Kazemian, M., Aufi, F. and Shapoori, M., 2010. Investigation of diversity of zooplankton transported by balance water in Shahid Rajaee commercial port. *Journal of Marine Biology*, 2(1), 67-70.
- Sadeghi, M.R., Saraji, F., M.S.. Mortazavi. Ayag, **R..** Akbarzadeh, G.A., Khodadadi Jokar, K., Ebrahimi, M. and Salaripouri, A., 2018. A survey on planktonic communities in Bandar **Abbas** coastal area. http://hdl.handle.net/1834/13861
- Saglam, H. and Duzgunes, E., 2018.

  Effect of Ballast Water on Marine
  Ecosystem. In Exergy for a Better
  Environment and Improved
  Sustainability 2, pp. 373-382.
- Salami Asl, S. and Savari, A., 2017. Identifying the Zooplanktons Transported and Discharged by Ballast Tanks of Ships during Entering Bandar-e Imam Khomeini Terminals. *Journal of Marine Biology*, 8(4), 55-64.
- Siang, H.L., Hussain, R.M., Bhubalan, K. and Orosco, C.A.,

- **2018.** Ballast Water From Ships Berthed At Major Ports Of Malaysia. *Journal of Sustainability Science and Management*, 13(5), 85-99.
- Steichen, J.L. and Quigg, A., 2015.
  Assessing the viability of microorganisms in the ballast water of vessels transiting the North Atlantic Ocean. *Marine Pollution Bulletin*, 101(1), 258-266. DOI: 10.1016/j.marpolbul.2015.09.055
- Sun, J., Feng, Y., Zhang, Y. and 2007. Hutchins, **D.A.**, **Fast** microzooplankton grazing on fastgrowing, low-biomass phytoplankton: a case study in spring in Chesapeake Bay, Delaware Inland **Bays** and Delaware Bay. Hydrobiologia, 127-139. 589(1). DOI: 10.1007/s10750-007-0730-6
- Taneez, M., Hurel, C. and Marmier, N., 2015. Ex-situ evaluation of bauxite residues as amendment for trace elements stabilization in dredged sediment from Mediterranean Sea: a case study. *Marine Pollution Bulletin*, 98(1-2), 229-234. DOI: 10.1016/j.marpolbul.2015.06.046
- **Tjahjono, A., Bambang, A.N. and Anggoro, S., 2017.** Analysis of heavy metal content of Cd and Zn in ballast water tank of commercial vessels in Port of Tanjung Emas Semarang, Central Java Province. *IOP Publishing, InIOP Conference Series: Earth and Environmental Science*, 55(1), 012024. DOI: 10.1088/1755-1315/55/1/012024

- Tokuş, M., 2019. Ballast Water Treatment System Integration and Life Cycle Cost Analysis for Dry Bulk Carrier. *Journal of ETA Maritime Science*, 7(3), 196-211. DOI: 10.5505/jems.2019.69672
- Tolian, R., Javadzadeh, N., Sanati, A.M., Mohammadi Roozbahani, M. and Noorinejad, M., 2021. Investigating the Plankton Diversity and Density in ballast tanks of ships entering the Persian Gulf (Bushehr Port). *Journal of Marine Biology*, 12(1), 63-82.
- Vorkapić, A., Radonja, R. and Zec, D., 2018. Cost efficiency of ballast water treatment systems based on ultraviolet irradiation and electro chlorination. *Promet-Traffic and Transportation*, 30(3), 343-348. DOI:10.7307/ptt.v30i3.2564
- Wang, Z., Nong, D., Countryman, **A.M.**. Corbett. J.J. and Warziniack, T., 2020. Potential impacts of ballast water regulations on international trade, shipping patterns, and the global economy: An integrated transportation and economic modeling assessment. Environmental Journal of Management, 275, 110892. DOI: 10.1016/j.jenvman.2020.110892
- Washington, H.G., 1984. Diversity, biotic and similarity indices: a review with special relevance to aquatic ecosystems. *Water Research*, 18(6), 653-694. DOI: 10.1016/0043-1354(84)90164-7
- Williams, R.J., Griffiths, F.B., Van der Wal, E.J. and Kelly, J., 1988.

  Cargo vessel ballast water as a

vector for the transport of nonindigenous marine species. *Estuarine, Coastal and Shelf Science*, 26(4), 409-420. DOI: 10.1016/0272-7714(88)90021-2

Wonham, M.J., Walton, W.C., Ruiz, G.M., Frese, A.M. and Galil, B.S., 2001. Going to the source: role of the invasion pathway in determining potential invaders. *Marine Ecology Progress Series*, 215, 1-12. DOI: 10.3354/meps215001

Wu, H., Chen, C., Wang, Q., Lin, J. and Xue, J., 2017. The biological content of ballast water in China: A review. *Aquaculture* and *Fisheries*, 2(6), 241-246. DOI: 10.1016/j.aaf.2017.03.002

Zaideen, I.M.M., 2019. The paradox in implementing Ballast Water Management Convention 2004 (BWMC) in Malaysian water. Marine Pollution Bulletin, 148, 3-4. DOI:10.1016/j.marpolbul.2019.07. 041